

Milwaukee, Wisconsin



# Welcome to Alverno College

For more than 130 years, Alverno College has transformed lives with an abilities-based, collaborative approach to education delivered in an inclusive and supportive learning environment. Alverno's Center for Clinical Education and Simulation gives Direct Entry MSN students the opportunity to develop clinical skills in a setting that reflects real-world hospital situations in medical/surgical, pediatric, labor and delivery, psychiatric and intensive care units.

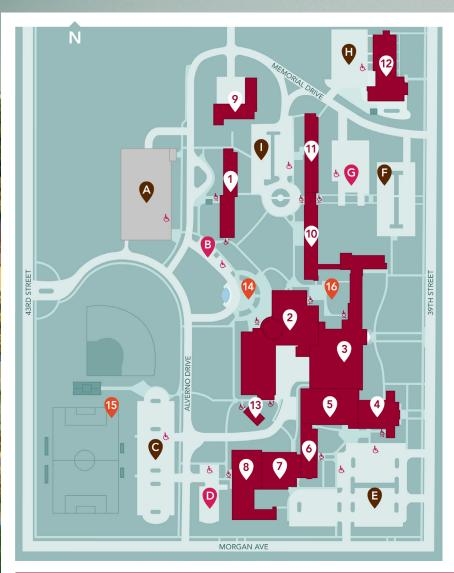
Diversity is celebrated at Alverno, and nursing students can expand networking opportunities by joining the Milwaukee Chapter National Black Nurses Association and National Association of Hispanic Nurses Greater Milwaukee Chapter.






Milwaukee, Wisconsin

### **Campus Map**





#### **KEY**

#### **BUILDINGS**

- 1 Austin Hall (AU)
- 2 Sister Joel Read Center (RC)
- 3 Founders Hall (FO) Chapel
- 4 Pitman Theatre
- 5 Athletic & Fitness Center (AF) Reiman Gymnasium
- 6 Alphonsa Hall (AL) Lampe Recital Hall
- 7 Alexia Hall (AX)

- 8 Christopher Hall (CH) Wehr Auditorium
- Power House
- 10 Corona Hall (CO)
- 11 Clare Hall (CL)
- Elizabeth Hall
  Alverno Early
  Learning Center
- 13 Greenhouse

#### **OUTDOOR SPACES**

- Reiman Plaza
- 15 Athletic Fields
- 16 Alumnae Courtyard

#### **ACCESSIBILITY**

- Accessible Entrance/
- Accessible Parking Spaces

#### **PARKING LOTS**

- A Parking Structure
- B Accessible Only Parking
- C Public Parking
- Permit Only Parking
- Public Parking
- Public Parking
- G Permit Only Parking
- H Public Parking
- Public Parking



# **Moving Guide**Milwaukee, Wisconsin

## **Campus Life**

Life on Campus

Financial Aid

**Campus Safety** 

**Campus Dining** 

Residence Life

**Student Engagement** 

**Student Resources** 

Student Development and Success

Library

**Academic Advising** 

Peer and Professional Tutoring

**Student Wellness** 

**Accessibility Services** 







# **Moving Guide**Milwaukee, Wisconsin

#### **Area Attractions**

#### Milwaukee County Parks

There are more than 15,000 acres of trails, parks, beaches and golf courses to enjoy.

#### Milwaukee Public Museum

Sightsee three stories of life-size dioramas, walk-through villages, dinosaurs, rainforest, and butterfly garden.

#### Milwaukee Art Museum

View more than 40 galleries of art, including paintings, drawings, textiles, sculpture, and more, with new works featured throughout the year.

#### **Performing Arts**

Enjoy <u>Milwaukee Ballet</u>, <u>Milwaukee Symphony Orchestra</u>, <u>Summerfest music festival</u> and <u>Milwaukee Theatre</u>.

#### **Professional Sports**

Milwaukee is home for the <u>Milwaukee Brewers (MLB)</u>, <u>Bucks (NBA)</u>, <u>Admirals (AHL)</u> and <u>Wave (MISL)</u>.

#### **Harley Davidson Museum**

Milwaukee is the birthplace of Harley-Davidson and the interactive H-D Museum is a one-of-a-kind experience.









Milwaukee, Wisconsin

## Welcome to the Neighborhood



### **Explore Milwaukee**

Located along the shore of Lake Michigan, Milwaukee offers beachfront activities, acres of parks, and miles of trails. Milwaukee is the home of two renowned festivals – Summerfest, one of the world's largest music festivals, and the Harley-Davidson Homecoming Festival, held every Labor Day. Throughout the year, you can sample a craft brew, attend a professional sports game or treat yourself to delicious and innovative cuisine at the Milwaukee Public Market or Crossroads Collective.

Known for outstanding medical services, Milwaukee is the home of top-ranked children's hospital, Children's Wisconsin; Level 1 Trauma Center, Froedtert & Medical College of Wisconsin; and several other major healthcare systems including Aurora Health Care, Ascension Health, and ProHealth Care.





## Moving Guide Milwaukee, Wisconsin

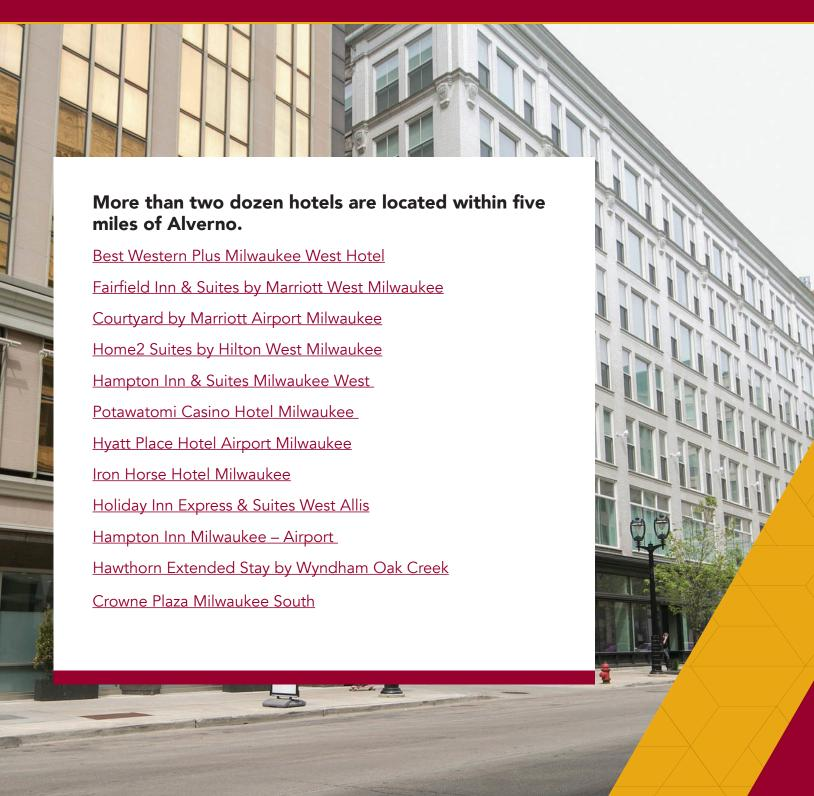
## **Travel Options**





Milwaukee, Wisconsin

## **Nearby Hotels**





### Milwaukee, Wisconsin

## **Living Off-Campus**



Alverno is located in a southwest neighborhood of Milwaukee. Nearby towns, such as Jackson Park, Honey Creek Manor, Wilson Park and Lincoln Village, offer numerous apartment communities. Additional areas to consider include East Side, Bayview and Shorewood. Apartments closer to campus tend to be more affordable than the average rent in Milwaukee. The Tenant Resource Center can help you understand your rights as a tenant.

## When hunting for an apartment, keep the following in mind:

- How long is the lease, and is the length of the lease flexible?
- What utilities are included in the monthly rent (heat, air-conditioning, cable, Wi-Fi, etc.)?

- Is there a laundry facility in the building? If so, is it free, coin-operated, etc.?
- How long is the commute to campus?
- Is there ample parking?
- Does the property include any special amenities such as a fitness center or pool?

This <u>checklist</u> can help ensure a relatively stress-free move.

ForRentUniversity.com

**Apartments.com** 

ForRent.com

**ApartmentFinder.com** 

Zillow.com